

2024 NURSING COMPLIANCE GUIDE



1833 W Southern Ave mesacc.edu/nursing

TABLE OF CONTRACTOR

- Welcome Message
- Meet The Team
- Compliance Steps
- Registration
- Resources

WELCOME MESSAGE

Dear Incoming Nursing Students,

Get ready to embark on an incredible journey filled with compassion, knowledge, and the profound joy of helping others. We are thrilled to welcome you to our nursing family, where each one of you plays a vital role in shaping the future of healthcare.

As you step into this noble profession, remember that you are not just entering a career, but a calling. Nursing is a journey of endless opportunities to make a difference in the lives of individuals, families, and communities. Your dedication, empathy, and commitment to care will touch countless hearts and leave a lasting impact on those you serve.

Here, at Mesa Community College, we are dedicated to providing you with the finest education, support, and resources to nurture your growth and development as future healthcare leaders. From state-of-the-art facilities to experienced faculty members, we are here to guide and inspire you every step of the way.

Embrace the challenges with courage, for they are the stepping stones to your success. Cherish the moments of learning, for they will enrich your understanding of humanity and healing. And above all, hold onto the passion that ignited your desire to become a nurse, for it will fuel your journey through every triumph and trial.

Together, let us celebrate the profound privilege of serving others with compassion, kindness, and unwavering dedication. Welcome to the incredible world of nursing—where every smile, every touch, and every act of care has the power to transform lives.

Welcome aboard, future healers! Your journey begins here, and we couldn't be more excited to have you join us.

MCC Nursing Department

MEET THE **NURSING TEAM**

Diana Breed

Nursing Department Chair diana.breed@mesacc.edu

Admin Specialist Sr ashley.mayfield@mesacc.edu ilka.gallegos.fraijo@mesacc.edu

Ashley Mayfield

Wes Anderson

Block I Lead Faculty

Tuesdee Pfieff

Nursing Education Advisor tuesdee.pfeiff@mesacc.edu

Nahomy Gallegos

Admin Specialist Sr

Gwen Metz

Block II Lead Faculty charles.foster@mesacc.edu gwendolyn.metz@mesacc.edu elizabeth.crandall@mesacc.edu

Laken Collins

Nursing Education Advisor laken.collins@mesacc.edu

Maria Torkkola

Nursing Program Compliance Officer maria.torkkola@mesacc.edu

Elizabeth Crandall

Block III Lead Faculty

Lisa Baba

Block IIII Lead Faculty lisa.baba@mesacc.edu Please use this guide in conjunction with the Mesa Community College Nursing Department Compliance Process video on our compliance webpage for detailed instructions on each step.

Visit: https://www.mesacc.edu/departments/nursing/advising-information/health-and-safety-compliance

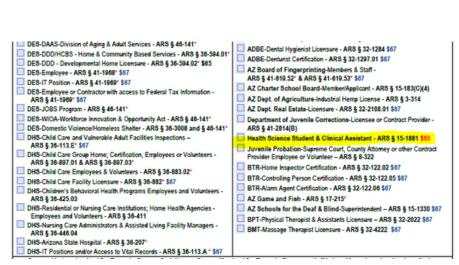
1. Level 1 Fingerprint Clearance Card Application and Fingerprinting


You are required to maintain a current Level 1 Fingerprint Clearance card from the Arizona Department of Public Safety throughout your time in the Nursing program. If you have a current level 1 fingerprint clearance card that will not expire through the semester, you may skip this step. AZDPS suggests requesting FCC renewal 6 months prior to expiration to ensure seamless coverage.

- Visit <u>AZDPS.GOV</u> and click on the Fingerprint Clearance Card tile.
- Click apply for a card and proceed to create an online account.
- You will choose Non-IVP, health sciences student and clinical assistant.
- Register at <u>FieldPrint</u> if you are submitting your prints via digital scan (fastest method!)
- Allow 4 6 weeks to receive your card in the mail. You will need the physical card in order to be compliant in this category. Receipt of application is not acceptable.

If you have questions regarding the level 1 fingerprint clearance card application process, please contact <u>AZDPS</u> directly for assistance.

DPS Clearance Card Team (602)223-2279





2. Obtain BLS CPR Card through the American Heart Association

Complete a BLS CPR/Healthcare Provider course through the American Heart Association. The class must be in person with hands-on training to be accepted. Your issued BLS/CPR certification card should show your name, date of issue and expiration. It should stay valid throughout the time you are in the course. It must have the American Heart Association logo on the card. You will upload this document to American Databank/Complio for verification and approval. Find a class near you.

MCC offers BLS CPR Certification through the Exercise Science department. It is a 0.5 credit class. Please email Julie Freeman for availability and enrollment. Julie.freeman@mesacc.edu



3. Register for American Databank/Complio Account

Sign up for an account on American Databank/Complio using your Maricopa.edu email address as the primary account.

- Watch the instructional video to guide you through the account setup.
- Visit http://maricopacompliance.com/ and click 'New Users/Create an Account'
- Ensure your name matches exactly as it appears on your Driver's License or State ID.
- When ordering your package, select the option that matches your status (e.g., MCCCD New Student, Traditional) and specify Mesa CC and Nursing.
- Order the 12-month immunization package to manage your health and safety documents.
- Order the background check.
 - DO NOT ORDER THE DRUG SCREENING/THIS WILL BE COMPLETED ON A RANDOM DATE.
- Note: Any errors in your background check information may require you to purchase another background check at your expense.
- You will receive an email when your background check has been completed. See next step.

If you have any questions regarding your complio account or background check please contact *American Databank/Complio support* 1-800-200-0853

4. Sign your background check PASS certificate in Complio

Once your background check has been processed and you have been notified that you have passed, you will sign the background check PASS certificate located in the Complio platform.

• Sign the PASS background check certificate to confirm compliance.



If you have any questions regarding your complio account or background check please contact *American Databank/Complio support* 1-800-200-0853

5. Healthcare Statement of Clearance Form

Make an appointment with your healthcare provider. They will need to fill out the healthcare statement clearance form. This can be filled out and signed by an MD, DO, Nurse Practitioner. The form can be found in the district health and safety packet linked below.

Health and Safety Packet

This is a great time to schedule any vaccines or blood draws for titers that you may need to complete your health and safety compliance. Carefully review all information on the <u>District Health and Safety Requirements Webpage</u> for complete instructions.

6. Gather your vaccination records/Upload to your Complio Account

Vaccination records must include:

- facility name
- healthcare provider information/letterhead
- date of vaccination or test
- your full name

Records will not be accepted if:

- handwritten
- missing name
- missing dates
- hard to read/illegible or blurry

Health and Safety Packet

<u>District Health and Safety Requirements Webpage</u>

<u>Please watch the related Compliance Video for instructions on declinations.</u>

If you are in need of vaccines at no cost, please visit https://www.maricopa.gov/4752/AdultImmunizations
You may request a free copy of your Arizona Immunizations here https://irr.azdhs.gov/irr-form.php

7. Wait for document approval in Complio and correct all errors!

This step is vital to completing your health and safety compliance. If one or more of your documents is declined or rejected in Complio, please do the following to troubleshoot the issue. Please note that it can take up to a week for documents to be approved after submission. Be patient!

If you receive a rejection:

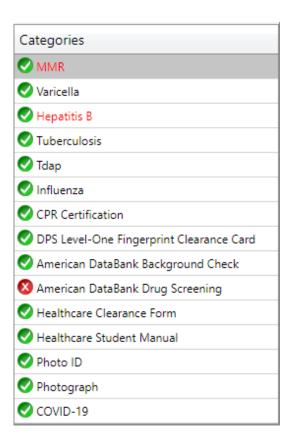
 Read Complio's explanation for rejection and correct the issue. Resubmit for approval and wait.

AND/OR

- Look at your document carefully. Does it meet the criteria below?
- 1. clearly shows full name, date of service, facility and provider name
- 2.legible/not blurry/no information cropped out
- 3. not expired
- 4. assigned to the correct section*

Checkpoint!

Your Complio account should have GREEN check marks next to each requirement <u>EXCEPT for the drug screening.</u>

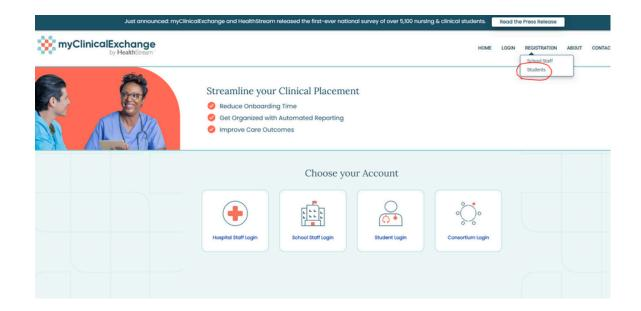


8. Create and Pay for a My Clinical Exchange Account

- <u>Create a My Clinical Exchange (MCE) account</u> using your Maricopa.edu email address through the provided link. Ensure the use of your institutional email for professional correspondence.
- Select "Nursing" as your program during the account setup process.
- After setting up your MCE account, integrate your American
 <u>Databank/Complio account with MCE.</u> This step facilitates the seamless
 transfer of verified documents from American Databank/Complio to MCE,
 allowing your assigned clinical sites to access them.
- If you already possess an MCE account associated with a different educational institution, update your school/program affiliation by navigating to Settings and selecting "Change Enrollment."
- Before linking your accounts, ensure that your documents are approved and accepted by American Databank/Complio.
- Verify that your documents have successfully transferred and populated into MCE. Typically, vaccine documents should sync automatically without manual uploading.
- Complete all sections of your nursing checklist within MCE. Follow the
 instructions provided within each compliance section meticulously. For
 certain fields such as Date of Birth, Flu Clinic, Health Insurance, Last 4 digits of
 SSN, Proficiency in written and oral English, and Last 5 digits of SSN, enter
 typed responses as required.

Call My Clinical Exchange directly if you're having payment or linking issues. phone: 1-800-521-0574 (Press 1, Press #, Press 4)

Hours: 9am-6pm Central Time, Monday-Friday



9. Follow Registration Instructions set by your compliance coordinator.

For the upcoming FALL 2024 Semester you will fill out a google form to alert me that you are fully in compliance and ready for registration. The google form is located in the welcome email sent on 5/6/2024.

Before you submit the google form, please double check:

- All health and safety items in Complio and My Clinical Exchange are complete/accepted and green.
- You have current admission to Mesa Community College for the upcoming semester.

If you are unsure of how to continue, please reach out to the compliance coordinator for your program.

Maria Torkkola Nursing Program Compliance Officer Maria.Torkkola@mesacc.edu 480-461-7572

Resources

- 2024-2025 MCC Academic Calendar (tuition due dates included)
- Admissions
- <u>American Databank/Complio</u> Main Page
- American Databank/Complio Student Guide
- American Databank/Complio Help Videos
- American Heart Association Find a Class
- AZDHS Immunization Record Request Form (AZ Residents)
- Background Check PASS Certificate Instructions
- Fingerprint Clearance Card Instructions
- Fingerprint Clearance Card Video
- Fieldprint Fingerprinting Services
- Maricopa Health and Safety Requirements
- My Clinical Exchange
- Sync ADB/Complio to My Clinical Exchange
- Transferring your School in My Clinical Exchange
- Vaccines at No Cost/Maricopa County